

Natural Timeless Contemporary Classics

Enjoy the natural look and timeless style of a beautiful laminate floor, but with the ease of installation and durability found only in Shepherd Floors.

We've taken inspiration from the best of hardwood flooring from all over the world and translated the rich colours and unique textures into authentic wood styles that are sure to compliment your interior spaces.

Our attention to detail shows through with real-looking woodgrain patterns, character marks and surface textures that feel perfect to walk on. Whether its the contemporary or the traditional that you like, Shepherd Floors has a design just for you.

Contents

	and the second second	The second s
1	pg 02 -	Castle
1	pg 04 -	Rome
	pg 06 -	Sonja
	pg 08 -	Kaasa
8	120.0	ATKEAX
	pg 10 -	Grandiso - I
	pg 12 -	Grandiso - II
	pg 14 -	Elegance - I
1	pg 16 -	Elegance - II
1B		States and the
	pg 18 -	Saapi
5	pg 20 -	American Waln
	pg 22 -	Escala 2 Strip
22	pg 24 -	Versalia Oak
	and the second	The Anderson States
	pg 26 -	Moldings & Acc
	pg 27 -	Installation & Pr






SHEPHERD MILLON Get IT ON Google play
Available on the App Store

Classification: AC-4 Class 32 - General Commercial/Heavy Residential Dimension (LxWxT): 1215 X 166 X 8mm Package: Carton Box, 12 Planks, 2.42 Sq.mtr./26.04 Sq.ft Area Per Box Surface Finish: EIR - Embossed In Registered/Special Synchronised Surface - Four Side V-Groove

Castle








Classification: AC-4 Class 32 - General Commercial/Heavy Residential Dimension (LxWxT): 1215x144x8.3mm Package: Carton Box, 18 Planks, 3.149sq.mtr./33.9 sq.ft area per box Surface Finish: European Antique Finish. Four Side V-Groove







Classification: AC-4 Class 32 - General Commercial/Heavy Residential Dimension (LxWxT): 1215x142x8.3mm Package: Carton Box, 12 Planks, 2.07sq.mtr/22.28 sq.ft area per box

Sonja





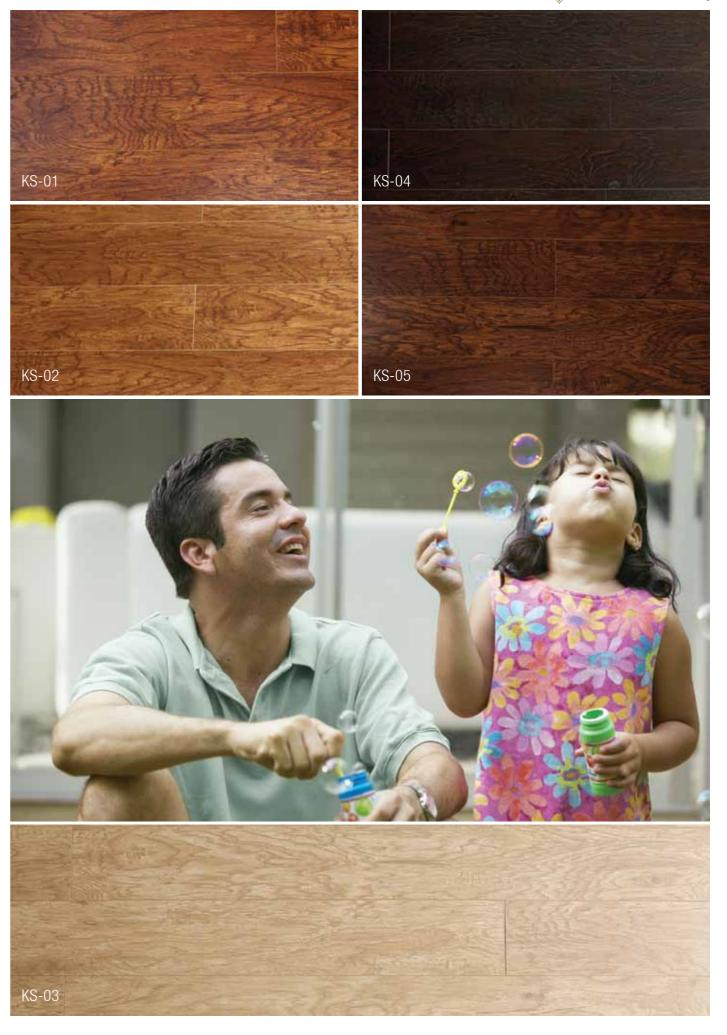




SHEPHERD MILLON Google play

Kaasa








Classification: AC-4 Class 32 - General Commercial/Heavy Residential Dimension (LxWxT): 1215 x 162 x 8.3mm Package: Carton Box, 12 Planks, 2.362 sq.mtr./25.42 sq.ft area per box Surface Finish: EIR - Embossed in Registered/Special Synchronised Surface - Four Side V-Groove










SHEPHERD MILLON Ger (17 ON Google play Google play

Classification: AC-4 Class 32 - General Commercial/Heavy Residential Dimension (LxWxT): 1215 x 166 x 8mm Package: Carton Box, 12 Planks, 2.42 sq.mtr./26.04 sq.ft area per box Surface Finish: EIR - Embossed in Registered/Special Synchronised Surface - Four Side V-Groove

Grandiso-II







Classification: AC-4 Class 32 - General Commercial/Heavy Residential Dimension (LxWxT): 1215 x 145 x 8.3+2mm EVA Foam Package: Carton Box, 12 Planks, 2.1141sq.mtr/22.75 sq.ft area per box Surface Finish: Special Wood Grains Embossed Surface - Four Side V-Groove

Elegance-I


















Classification: AC-4 Class 32 - General Commercial/Heavy Residential Dimension (LxWxT): 1215 x 162 x 8.3mm Package:Carton Box, 12 Planks, 2.362sq.mtr./25.42 sq.ft area per box Surface Einish:EIR - Embossed in Begistered/Special Synchronised Surfac











American Walnut










SHEPHERD MILLON GET IT ON Google play Available on the App Store

Classification: AC-4 Class 32 - General Commercial/Heavy Residential Dimension (LxWxT): 1215x197x8mm Package: Carton Box, 8 Planks, 1.91 sq.mtr/ 20.55 sq.ft area per box Surface Einigh: Caretal surface, Bool wood grains

Escala 2 Strip








EP-6816

EP-6813

Classification: AC-4 Class 32 - General Commercial/Heavy Residential Dimension (LxWxT): 1215 x 167x 12mm Package: Carton Box, 10 Planks, 2.02 sq.mtr./ 21.84 sq.ft area per box Surface Finish: EIR - Embossed in Registered/Special Synchronised Surface - Four Side V-Groove Wax Coated Edges

Versalia Oak







Moldings & Accessories

T-molding

T-molding is used in doorways or thresholds to join two areas of laminate flooring by the same height. 15x45x24000mm (12mm) 11x45x2400mm (12/8mm)

Reducer is used to create a smooth

heights, as well protect the planks.

12x45x2400mm (8mm)

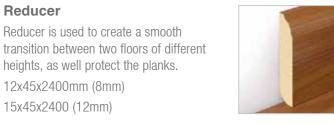
15x45x2400 (12mm)



(L) End-cap

(L) End-cap trims the flooring with this simple-to-install finishing touch, which is both simple and convenient 11x22x2400mm (8mm)

Reducer



Skirting 90/100mm Skirting 90/100mm serves as a transition from a horizontal surface (e.g. laminate floor) to the vertical surface of a wall. 15x90x2400 15x100x2400

Quarter Round Quarter Round creates a subtle blend between the floor and the wall when skirting is not available. 15x26x2400mm



Stair-nose

Stair-nose molding is a great solution of making a transition from the floor to the edge of a flight of stairs or steps. 18x53x2400 (12/8mm)

Installation



At Shepherd Floors, we continuously keep making technological advancements that improve product performance or installation techniques and methods.

Product Description

Туре	Value
Overlay	Highly Resistant Surface In
Decor Paper	Melamine Impregnated De
Core Material	High Density Fibre Board o
Balance Paper	Melamine Impregnated Pa
Installation Technique	Glue-less Floating Installati



Scratching Resistant



Cigarette burn Resistant





Domestic Chemicals Resistant



Fade Resistant





Stain Resistant

Friendly to Allergic

Easy Cleaning

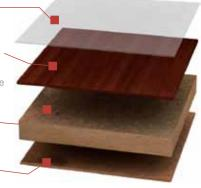


Abrasive layer - the transparent layer is stain resistant and extremely durable.

Decorative layer - the decorative layer is actually a highly detailed image on melamine impregnated paper that creates the appearance of hardwood flooring.

HDF core - the HDF core provides impact resistance and stability.

Bottom layer - the bottom layer is reinforced with melamine paper for structural stability and moisture resistance.



npregnated with Melamine Resins and Aluminum Oxide

ecorative Film

of E1 Standards

per

ion with Click System





Soft Rolls Advisable



Water Underfloor Heating Suitable

Environment-friendly

Shepherd Floors helps you do your bit towards the environment when selecting new floors for your home. While a lot of brands talk about being eco-friendly, Shepherd Floors demonstrates environmental leadership in every step of the process.

We are constantly working on innovating new ways to recyle, reduce, reuse, recover and renew. You can be confident that your Shepherd Floors product will not only look beautiful in your home, but will also preserve the environment around you.